
Week 1



Independent Study Packet

Education.com



5 Days of Independent Activities in Reading, Writing, and Math

ANSWERVEYS

Helpful Hints for Students and Families

Materials You Will Need:

- Pencils
- Extra paper or a notebook/journal.
 (Everything can go in one place.)
- Colored pencils, markers, or crayons for some of the activities
- You will also need scissors and tape or a glue stick.
- You will also need some books to read!



Directions & Tips



- You may complete the activities in any order.
- Check off each of the activities when you finish them on the menu.
- Make sure an adult signs the activity menu before you bring it back to school.



Activity Menu

	Day 1	Day 2	Day 3	Day 4	Day 5
Reading		inutes each da om your Readi	•		
Writing	Each day, writ	te some news a	bout what you	ı did!	
Math	Ocean Math Adventure	Missing Numbers: Counting to 100	Color by Number	Farmers Market	Picture Graphs: Favorite Ice Cream
Other Fun Stuff Search	Reading a Ma Creative Writi Feelings Word	ng: Animals			

Parent/Guardian Signature: _____





Reading Log to do

- 1. Read a book by yourself or with a grown-up.
- 2. Put your name and the title of the book at the top of a new page.
- **3.** Choose one of the ideas and write one or two sentences about your book. Remember, not all of the questions make sense for every book.
- **4.** Don't forget to tell why or how you know, or both if you can!



How did the story end?	Who is your favorite character?	Is this book like any other book you have read? Which one?
How does the main character feel in this book?	Which words in the book were tricky?	Where does the story take place (the setting)?
What is your favorite part of the story?	What is the big problem in the story? How is it solved?	What did you learn from reading this book?
What friend or family member might like this book?	When does the story take place (the setting)?	At the end, did any characters change from how they felt at the beginning?
What is your favorite picture in the book?	What did the author want you to learn?	What surprised you in the book?



Ocean Math Adventure

Help the divers find the ocean treasure!

You Will Need:

- Card Stock (or any thick paper)
- Scissors
- Tape or Glue

Directions:

Cut out the game pieces below.

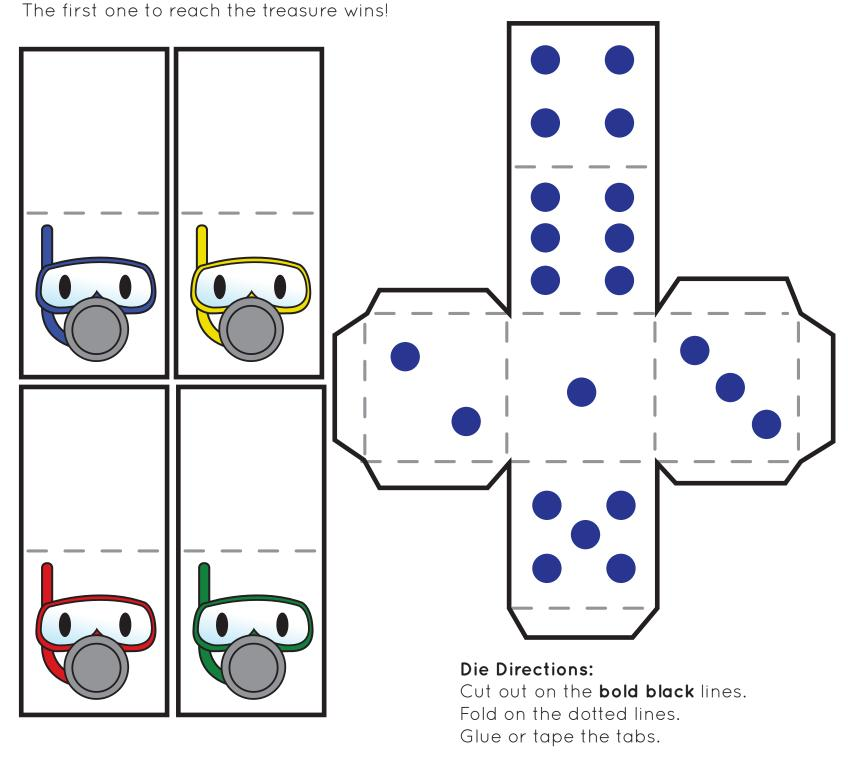
Have an adult help assemble the die.

Fold the player pieces on the dotted lines.


Tape or glue the game boards together.

How to Play:

The youngest child goes first. Roll the die. Is the number even or odd? If you are correct, move as many spaces as the number on the die. If you are wrong, you lose your turn.


















Some ways to start your Daily News:

Today I
I went
I learned
I saw

Or, pick your own way to start!

-	 	-	-	 	 _	-	_	 	 	 	-	_	_	_	_	_	-	-	-	-		 	 _	 	-	_	_	 	_	_	 	-	 	_
_	 		_	 	 _	_	_	 	 	 	-	_	_	_	_	_	_	_	_	_		 	 -	 		_		 	-	_	 		 	_
_	 	-	_	 	 _	-	_	 	 	 -	-	_	_	_	_	_	_	-	-	_	_	 	 _	 	-	_	_	 -	_	_	 	-	 	_




Missing Numbers

Fill in the missing numbers in the Chart.

		1	,	,		,	1		
1		3	4	5	6		8	9	10
11		13	14		16	17	18		20
21	22		24	25	26		28	29	30
31	32	33	34	35	36	37	38	39	
	42		44		46	47	48	49	50
51	52	53	54	55	56	57		59	60
61		63		65		67	68	69	
71	72		74	75	76		78	79	80
	82	83	84		86	87	88	89	90
91	92		94	95		97	98		100





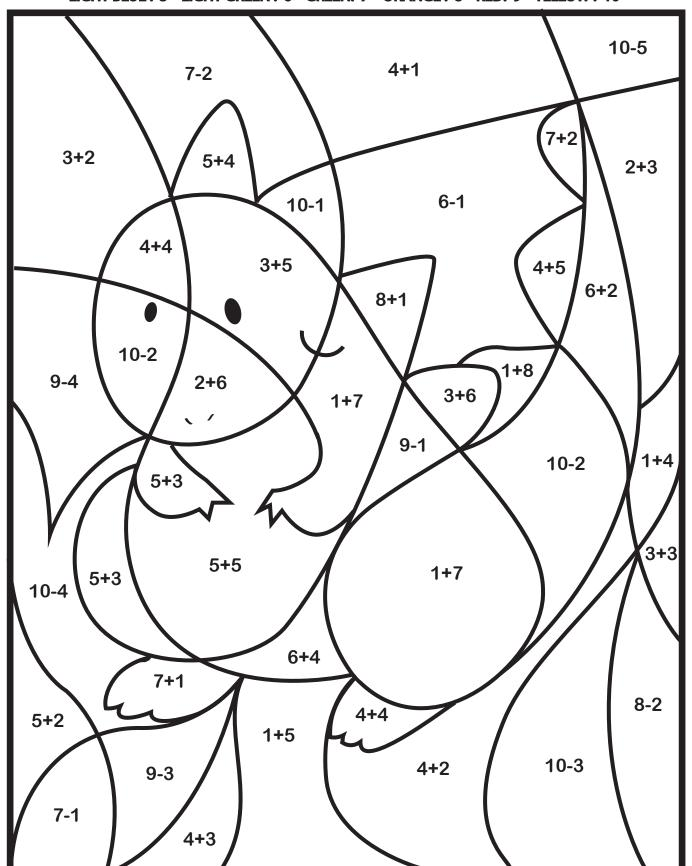


Some ways to start your Daily News: Today I I went I learned Isaw Or, pick your own way to start!



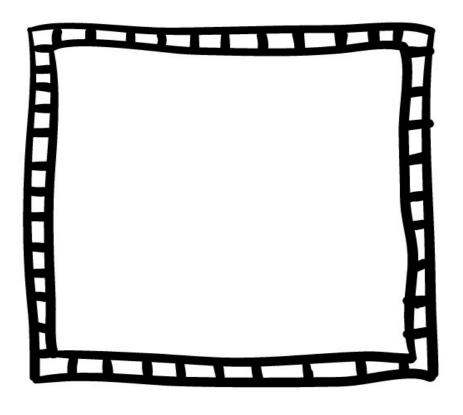
COLOR BY I

Solve the following problems. Color based on the answers matching to the color key. LIGHT BLUE: 5 LIGHT GREEN: 6 GREEN: 7 ORANGE: 8 RED: 9 YELLOW: 10









Some ways to start your Daily News:

Today I
I went
I learned
I saw

Or, pick your own
way to start!



Farmers Market

Help the farmer record how many vegetables he grew in the table below. First count how many of each type of vegetable he has and mark it in the table. Then write it in number form. Finally, answer the questions.



Type of vegetable	Tally marks	Number
Cabbage		
Tomato		
Bell pepper		
Onion		


I. Wilat	vegetable	does the	anner	nave t	ne iewesi	. 01 ?

2.	What	vegetables	does	he	have	the	most	of?
----	------	------------	------	----	------	-----	------	-----

3. How many vegetables does the farmer have in total?	
---	--







Some ways to start your Daily News:

Today I
I went
I learned
I saw

Or, pick your own
way to start!



Picture Graphs: Favorite Ice Cream


Read the picture graph to find out how many people like different kinds of ice cream!



- 1. How many people like chocolate ice cream? _____
- 2. How many people like strawberry ice cream? _____
- 3. How many people like vanilla ice cream? _____
- 4. How many people like chocolate chip ice cream? _____
- 5. What is the least popular ice cream? _____
- 5. What is the most popular ice cream? _____







Some ways to start your Daily News:

Today I
I went
I learned
I saw

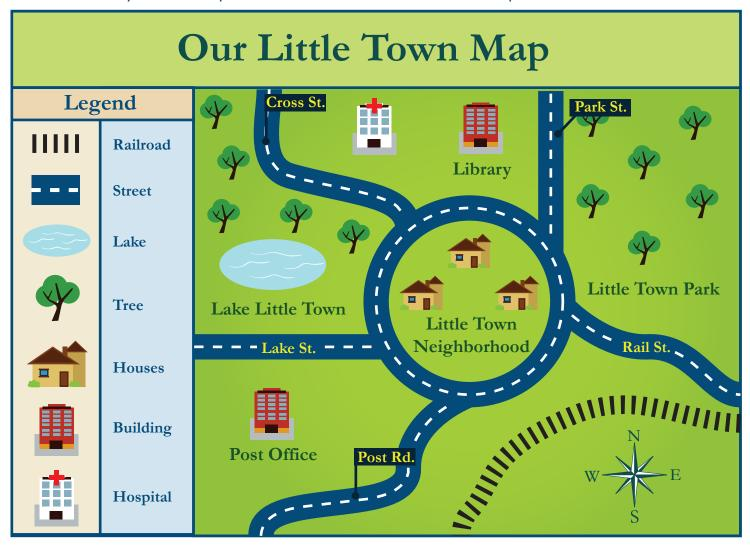
Or, pick your own way to start!

 	 	 	 	 _	 	 	_	 		 		 	 	 	 	 	 	 	
 	 	 	 	 _	 -	 	_	 	-	 	-	 -	 	 	 	 	 -	 	
 	 	 	 	 _	 	 	_	 		 		 	 	 	 	 	 	 	



Reading a Map


Study the map and use it to answer the questions below.



- 1. What is the title of this map?
- 2. From the post office, is the lake north or south?
- 3. If you are at the library, which direction do you go to the town neighborhood?
- 4. What is west of Little Town Neighborhood?
- 5. What building is east of the hospital?



Greative Writing



Animals

Complete the sentences below.

1.	My favorite animal is	because
2.	My favorite animal loves to eat	
3.	My favorite animal lives in	E CONTRACTOR OF THE PARTY OF TH
4.	The colors of my favorite animal are	
5.	The coolest thing my favorite animal can do is	
6.	I like to visit the zoo with	
7.	One activity I can do with a pet is	

Feelings Word Search

HOW ARE YOU FEELING?

Find and circle all of the words in the list below.





Z ANGRY R QN L T H R E I T E D A H S U R P R E I D B E R F D D 0 E J U D K L B

HAPPY
SAD
SHY
TIRED
EXCITED



GLAD
PROUD
CALM
SURPRISED
ANGRY




Week 1

Independent Study Packet

ANSWER KEYS

Use these answer keys to check your work!



MISSING NUMBERS

Fill in the missing numbers in the chart.

Answer Key

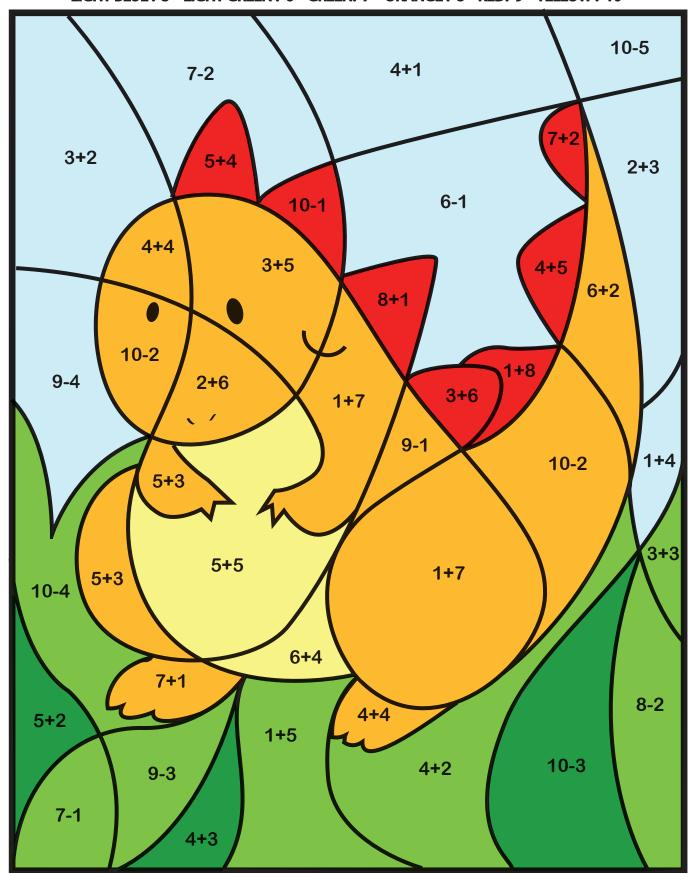
ř					•			
2	3	4	5	6	7	8	9	10
12	13	14	15	16	17	18	19	20
22	23	24	25	26	27	28	29	30
32	33	34	35	36	37	38	39	40
42	43	44	45	46	47	48	49	50
52	53	54	55	56	57	58	59	60
62	63	64	65	66	67	68	69	70
72	73	74	75	76	77	78	79	80
82	83	84	85	86	87	88	89	90
92	93	94	95	96	97	98	99	100
	12 22 32 42 52 62 72 82	12 13 22 23 32 33 42 43 52 53 62 63 72 73 82 83	12 13 14 22 23 24 32 33 34 42 43 44 52 53 54 62 63 64 72 73 74 82 83 84	12 13 14 15 22 23 24 25 32 33 34 35 42 43 44 45 52 53 54 55 62 63 64 65 72 73 74 75 82 83 84 85	12 13 14 15 16 22 23 24 25 26 32 33 34 35 36 42 43 44 45 46 52 53 54 55 56 62 63 64 65 66 72 73 74 75 76 82 83 84 85 86	12 13 14 15 16 17 22 23 24 25 26 27 32 33 34 35 36 37 42 43 44 45 46 47 52 53 54 55 56 57 62 63 64 65 66 67 72 73 74 75 76 77 82 83 84 85 86 87	12 13 14 15 16 17 18 22 23 24 25 26 27 28 32 33 34 35 36 37 38 42 43 44 45 46 47 48 52 53 54 55 56 57 58 62 63 64 65 66 67 68 72 73 74 75 76 77 78 82 83 84 85 86 87 88	2 3 4 5 6 7 8 9 12 13 14 15 16 17 18 19 22 23 24 25 26 27 28 29 32 33 34 35 36 37 38 39 42 43 44 45 46 47 48 49 52 53 54 55 56 57 58 59 62 63 64 65 66 67 68 69 72 73 74 75 76 77 78 79 82 83 84 85 86 87 88 89 92 93 94 95 96 97 98 99



${f COLOR}$ BY ${f N}$

Answer Key

Solve the following problems. Color based on the answers matching to the color key. LIGHT BLUE: 5 LIGHT GREEN: 6 GREEN: 7 ORANGE: 8 RED: 9 YELLOW: 10



Farmers Market Key

Help the farmer record how many vegetables he grew in the table below. First count how many of each type of vegetable he has and mark it in the table. Then write it in number form. Finally, answer the questions.

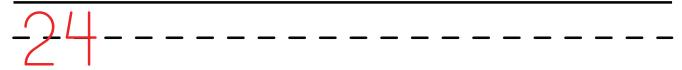


Type of vegetable	Tally marks	Number		
Cabbage	1111	5		
Tomato	1111	6		
📛 Bell pepper	111 11	7		
Onion	1111	6		

1. What vegetable does the farmer have the fewest of?

2. What vegetables does he have the most of?

3. How many vegetables does the farmer have in total?





Answer Key

Picture Graphs: Favorite Ice Cream

Read the picture graph to find out how many people like different kinds of ice cream!

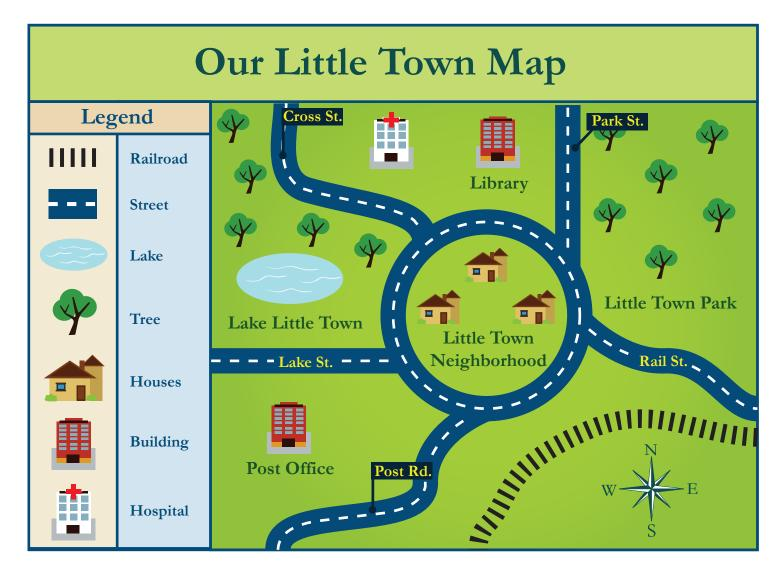


- 1. How many people like chocolate ice cream? _____
- 2. How many people like strawberry ice cream? _____2
- 3. How many people like vanilla ice cream? _____4
- 4. How many people like chocolate chip ice cream? _____3
- 5. What is the least popular ice cream? Strawberry
- 5. What is the most popular ice cream? Chocolate



Reading a Map

Study the map and use it to answer the questions below. Answer Key



1. What is the title of this map?

Our Little Town Map

2. From the post office, is the lake north or south?

North

- 3. If you are at the library, which direction do you go to the town neighborhood? South
- 4. What is west of Little Town Neighborhood?

 Lake Little Town
- 5. What building is east of the hospital?
 The library



HOW ARE YOU FEELING?

Find and circle all of the words in the list below.





HAPPY SAD EXCITED



GLAD PROUD SURPRISED ANGRY

