


PERFECT CHRISTMAS DAY


Write 10 of your favourite Christmas activities to make Christmas Day perfect.

1				
2				
3				
4			 	
5			 	
6				
7				
8	 	 	 	
9		 	 	
10			 	














































Ohristmas l nee! 0

CHRISTMAS ACTIVTY BOOK

























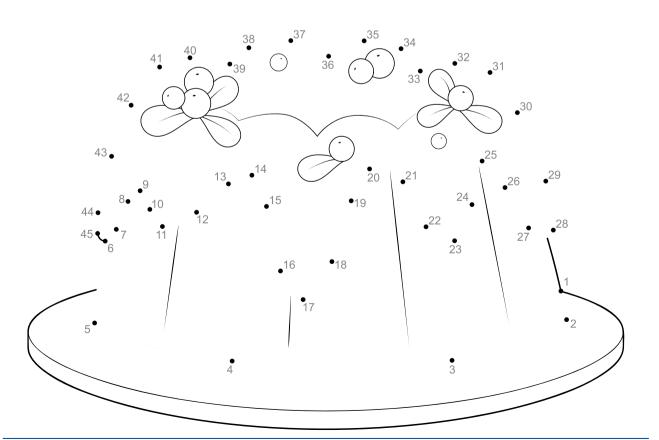









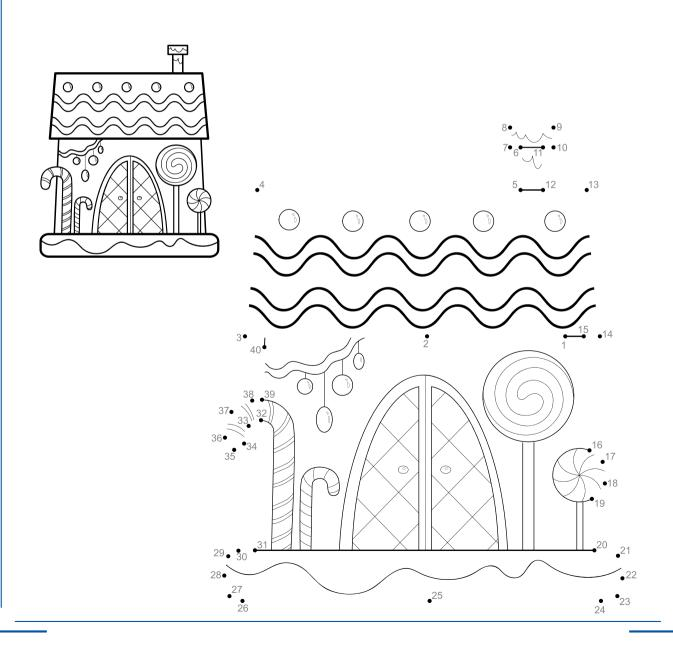




























































































MERRY CHRISTMAS




MERRY CHRISTMAS




PATTERNS

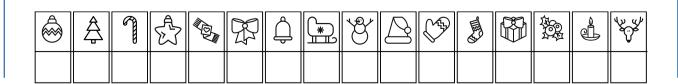
Instructions: Colour-in the baubles to make a pattern:



COUNTING

Instructions: How many of each shape? Colour the images and write the total of each shape in the grid below:







FIND-A-WORD



Instructions: Find the following words in the grid below:

S	U	R	Α	Т	S	N
Р	Е	Α	С	Е	U	0
Н	S	I	W	Е	S	Е
R	I	O	R	R	Е	L
W	R	Е	Α	Т	Н	Υ
S	L	Е	G	N	Α	Е
Т	F	I	G	Е	N	Т

WREATH PEACE TREE JESUS

NOEL GIFT WISH STAR



DRAWING

Instructions: Draw and colour the scenes described:

Rudolph the Red Nosed Reindeer eating 10 carrots


Four gingerbread cookies with different facial expressions

LETTER TO SANTA

Instructions: Write a letter to Santa explaining how you've been nice this year:

WISH LIST

Instructions: Write your Santa wish-list below:




MATHS

Instructions: Find the answers to the following maths problems:

SANTA'S SACK

Instructions: If money didn't matter, what would you buy for your family members? Choose up to four, and draw and label each.



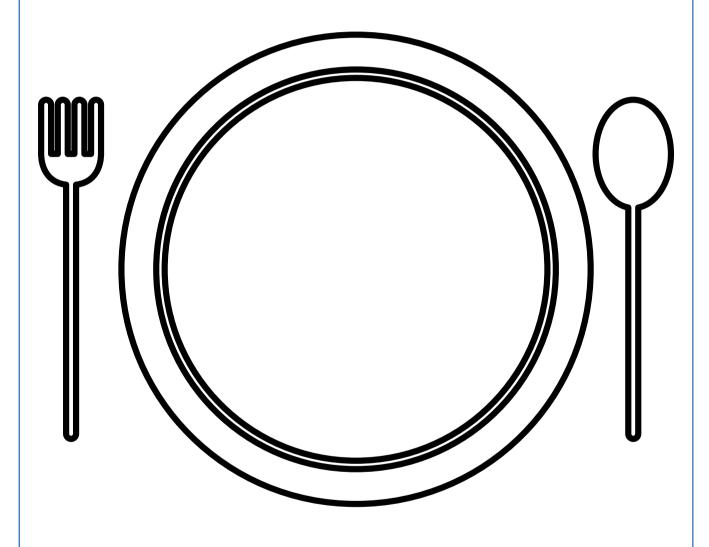
PUZZLE

Instructions: Connect the dots to reveal the picture:

•¹⁰ •11 **2**0 9• 19 **2**1 •12 18 • 22 8• •23 25 • 5 •²⁶ •4 •27 28 29

FEAST

Instructions: Draw and describe your favourite Christmas foods on the plate below:



CHRISTMAS Word Search



Find the hidden Christmas words.

N	E	W	Y	E	A	R	N	U	R	D	C
Н	L	S	P	N	A	L	0	C	K	A	0
F	F	N	н	Т	R	٧	F	E	Т	R	U
I	1	0	S	F	н	0	L	L	Y	P	N
R	D	W	M	I	N	U	Т	E	R	A	T
E	N	M	Т	N	Т	В	н	В	K	R	D
W	I	A	E	S	A	N	Т	A	S	Т	0
0	G	N	R	G	A	L	D	A	Y	Y	W
R	Н	R	E	S	0	L	U	Т	I	0	N
K	Т	R	A	E	1	0	0	E	R	I	S
S	Т	0	C	K	ı	N	G	R	A	F	N

ELF

STAR

PARTY

SANTA

STOCKING

PRESENTS

NEW YEAR

HOLLY

COUNTDOWN

FIREWORKS

RESOLUTION

SNOWMAN

ANSWER

KEY



												ı.
N	E	W	Υ	E	Α	R	N	U	R	D	C	
Н	L	s	P	N	A	L	0	C	K	A	0	
F	F	N	н	/ T/	R	V	F	E	Т	R	U	
ы	1	0	S	F (H	0	L	L	Y	P	N	
R	D	w	M	1	N	U	Т	E	R	A	т	
E	N	M	т	N	Т	В	Н	В	K	R	D	
w	1	A	E	S	Α	N	Т	A) s	т	0	
	G	N	R	G	A	L	D	A	Y	Y	w	
R	Н	R	E	S	0	L	U	Т	Τ	0	N	
K	Т	R	A	E	1	0	0	E	R	1	S	
S	Т	0	С	K	Ι	N	G) R	A	F	N	
В	P	R	E	S	E	N	Т	S	N	E	L	


ELF STAR PARTY SANTA

STOCKING PRESENTS NEW YEAR HOLLY

COUNTDOWN FIREWORKS RESOLUTION SNOWMAN

CHRISTMAS MAZE

Find the way through to reach gifts to put them under the Christmas tree.



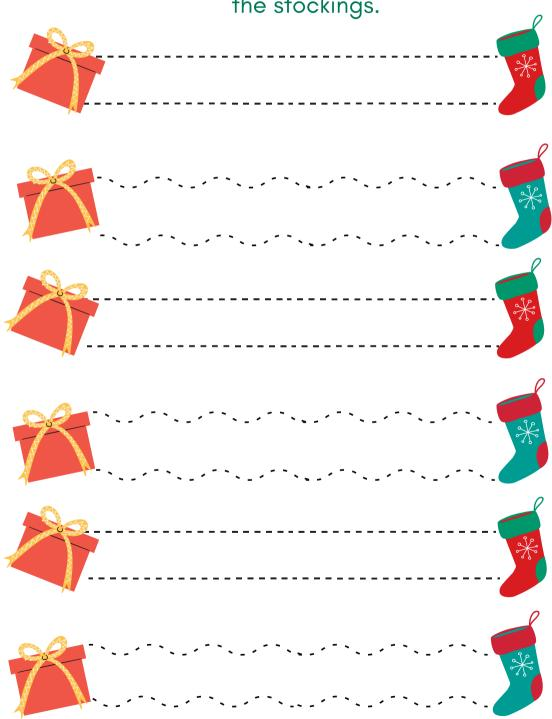
Christmas Same and Different

Color the Christmas item that is different.




CHRISTMAS PRE WRITING

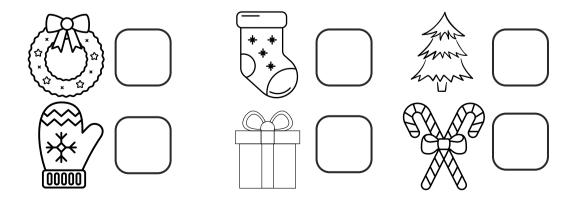
Trace the line to connect the gifts to the stockings.



LET'S COUNT: CHRISTMAS


Count the Christmas-themed items in the box and write the amount in the blanks given below.

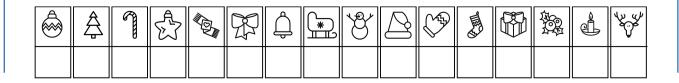




LET'S COUNT: CHRISTMAS

Instructions: Colour the images and write the total of each shape in the grid below:







CHRISTMAS Alphabet Challenge

Write one word with a Christmas theme for each letter of the alphabet.

A	N
В	
C	P
D	Q
E	R
F	S
G	T
H	U
I	V
J	W
K	X
L	Y
M	2

Listen to the clues to find a Christmas word. Then, use a dot marker or bingo chip to mark each word as it is called out. If you get five in a row, you win!



Listen to the clues to find a Christmas word. Then, use a dot marker or bingo chip to mark each word as it is called out. If you get five in a row, you win!



Directions: Cut out the pictures below to use as calling cards.



You see me on Santa's head. I am red, trimmed with white fur, and have a pom pom.

I am Santa's hat



On Christmas Eve, I enjoy making children's dreams come true by delivering presents.

I am Santa



I carry presents to the children of the world when Santa rides me on Christmas Eve.

I am a sleigh



I work all year round to make presents in Santa's workshop. I have pointy ears and shoes.

I am an elf



I am a hard sweet candy that is shaped like a cane and is usually striped.

I am a candy cane



I make a jingling sound when you shake me. I am usually used in Christmas songs.

I am a bell



I am a hot drink with melted chocolate inside. Add some marshmallows for a sweet tasty treat.

I am hot chocolate



I am a cookie made of gingerbread and I am usually shaped like a person or character.

I am a gingerbread man

Directions: Cut out the pictures below to use as calling cards.



Santa fills me up with all the toys he delivers to the children of the world.



We are fun to play with, and children love us! Santa delivers us on Christmas Eve.

I am Santa's sack





I am on the roof of your house. Santa climbs down me on Christmas Eve to deliver presents.



You can mail me or hand deliver me to your friends and family. i come in an envelope.

I am a chimney

I am a card

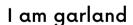


I don't have openings for your fingers, but I keep your hands warm from the cold.



I am long and thin, and you can find me hanging around the Christmas tree. I can be real or fake.

I am a mitten





I look like a toy soldier but I am a popular decoration during Christmas. I can crack nuts.



I am a group of people that are related or have a strong bond with each other.

I am a nutcracker

I am a family



Each row across and column down needs one of each image. There can't be more than one image in any row across or column down. Cut the pictures and paste them to complete Sudoku.





Each row across and column down needs one of each image. There can't be more than one image in any row across or column down. Cut the pictures and paste them to complete Sudoku.











































3-2-1 NOTES

03 things I learned

Q questions I have

01 interesting fact

