welcome



thank you for grabbing the FINE MOTOR MATS!

If your class is anything like mine, they're going to LOVE using these mats along with play-doh or colorful pom-poms (dollar store!) and some tweezers (dollar store, again!)! They'll have so much fun they won't even realize that they're giving those little finger muscles a fabulous workout... and strong fine motor skills will benefit them all throughout school with things like handwriting, cutting, coloring, opening snacks, zipping jackets, and more!


So all you have to do is just print these next three pages, probably laminate them for durability (I've been using mine for years) and package them up however makes sense for your class. Want to see what I did and how I use them? I have a blog post all about it. I put them in my "Brain Boxes." Get all the details here:

http://www.howywood.rocks/2016/08/brain-boxes.html

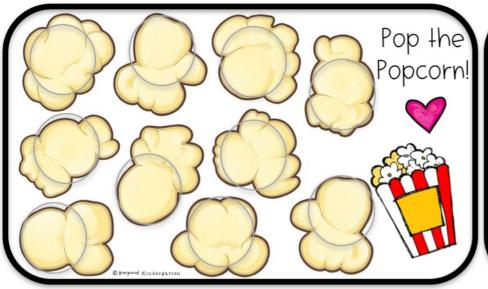
wishing you a bright, beautiful school year,

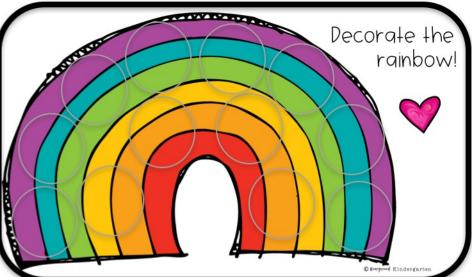


These dre perfect for "Brdin Boxes!"



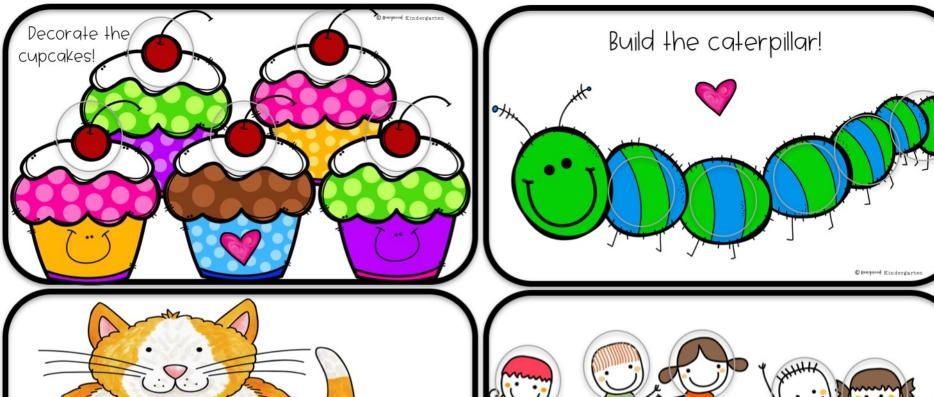
them, where I got the stuff, etc.) on www.howywood.rocks












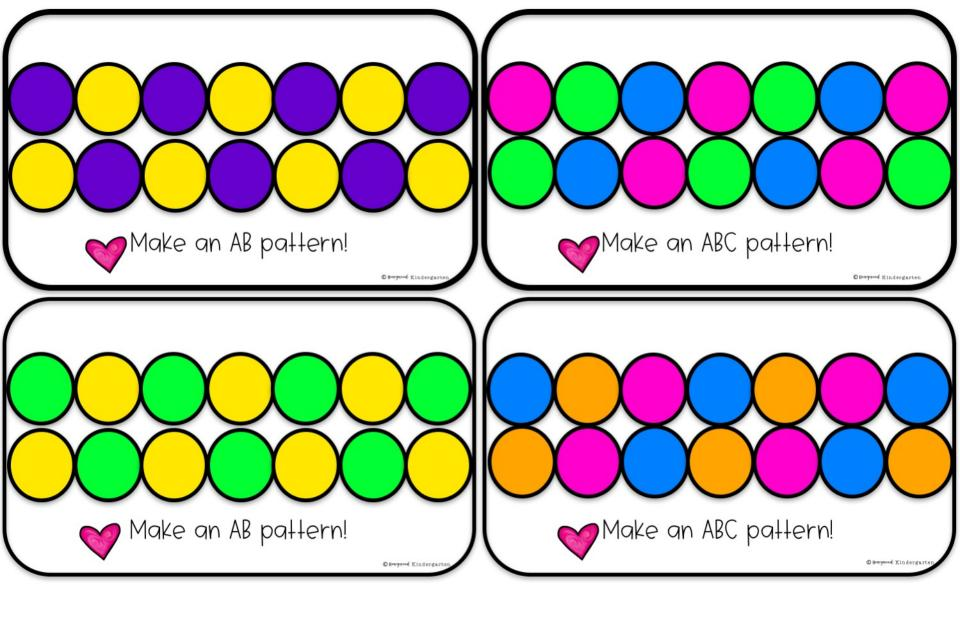




Play hide and seek with the kids!

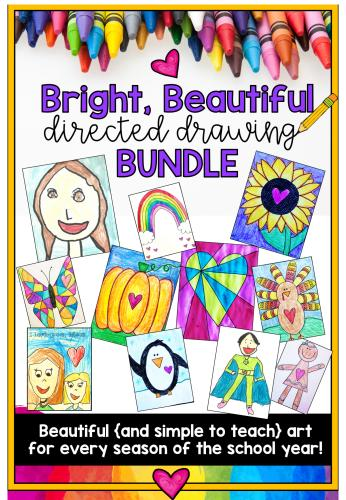


Howaveor Kinderdarten



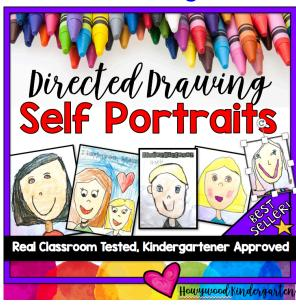
(HECK OUT THESE TPT BEST SELLERS!

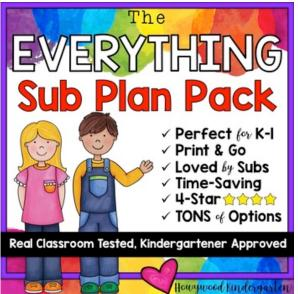
Find them all & so much more at HOWYWOOD Kindergarten!



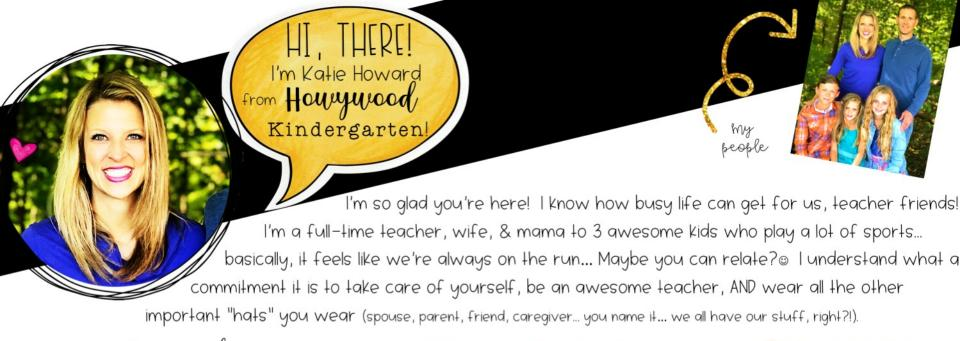








Making teacher's lives easier & classrooms brighter, one awesome resource at a time!



My goals with Howywood Kindergarten are to help you STOP re-inventing the wheel, win back precious time, and find simple, memorable ways to create a bright, beautiful classroom that you & your students will LOVE.

I'm happy to tell you this: <u>everything</u> I create is something I've whipped up to use in my personal classroom.

All my resources are truly "**real classroom tested & kindergartner approved**" ...which means I'm confident they're valuable, they're practical, and they WORK!

I have my Master's Degree in Elementary Education and I've been teaching 1st grade & Kindergarten since 2001 (and I love it!). One of my favorite things to do is create & share REAL, time-saving ideas with other teachers in hopes of helping make their lives easier & classrooms brighter ... so seriously, I'm glad you're here. There's <u>NO WAY</u> I want to keep 20 years of learning, creating, and tried-and-true ideas all to myself. Come join the FUN!

lets connect! find me here:

Teachers Pay Teachers: https://www.teacherspayteachers.com/Store/Howywood-Kindergarten Instagram: https://www.instagram.com/howywoodkate/ Blog: www.howywood.rocks





thank you for checking out this resource!

I hope it saves you tons of time, and helps you find simple, memorable ways to create a bright, beautiful classroom that you & your students will LOVE.

Thank you to the artists you see here for creating fonts and clipart I adore & recommend.

A couple quick reminders:

- 💗 Leave feedback on this and all your TPT purchases to earn credit and save \$ on your future purchases! I'd love to hear what you think and who doesn't love to save a little \$\$?!

 Win-win!
- 💗 Want to share this resource? Please buy additional licenses at a huge discount & spread the word! Giving this file away, posting it to other sites or selling/claiming it as your own is a violation of the Digital Millennium Copyright Act. Thanks for your integrity & understanding!





lets connect! find me here:

Teachers Pay Teachers: https://www.teacherspayteachers.com/Store/Howywood-Kindergarten Instagram: https://www.instagram.com/howywoodkate/ Blog: www.howywood.rocks















