
Mickey & Minnie's Pop-Up Valentine's Day Cards

Create your very own printable Mickey & Minnie pop-up cards for your favorite valentine.









What you will need:

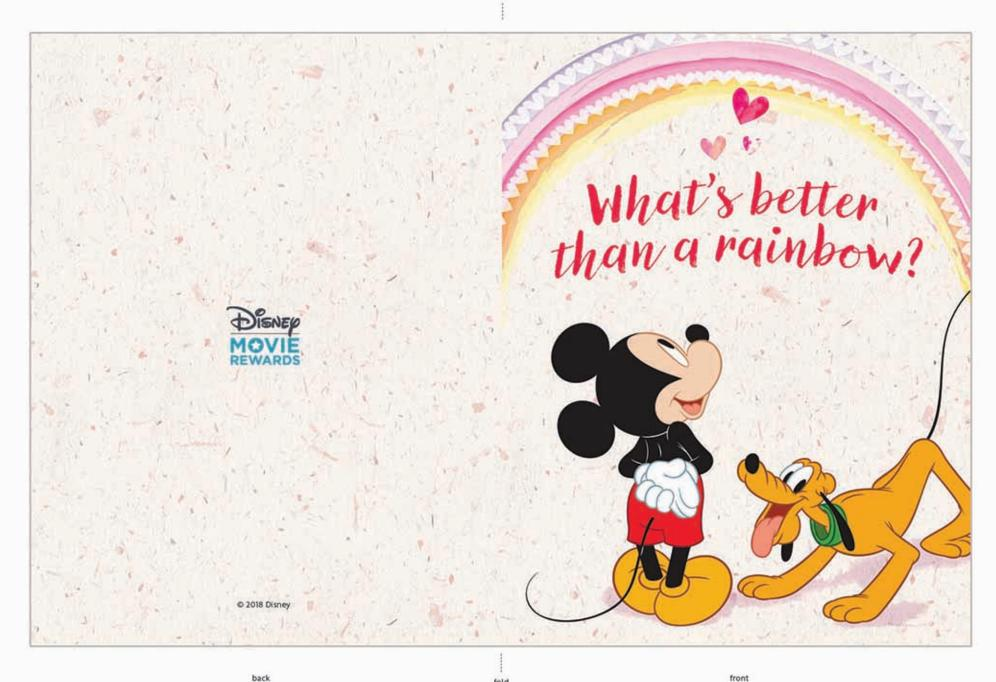
Regular weight and card stock color printing paper, glue, clear tape, beading craft wire (approx. 20 guage), large felt-tip marker and scissors. Kids, have a grown-up help you with the scissors and craft wire.

Instructions:

Print out the pages with the pop-up card art onto card stock paper. Trim out the card art along the solid lines. Refer to the instructions for each pop-up card to assemble.

Print out the envelope pages onto the regular paper. To assemble the envelopes, follow the instructions on the envelope page.





Instructions:

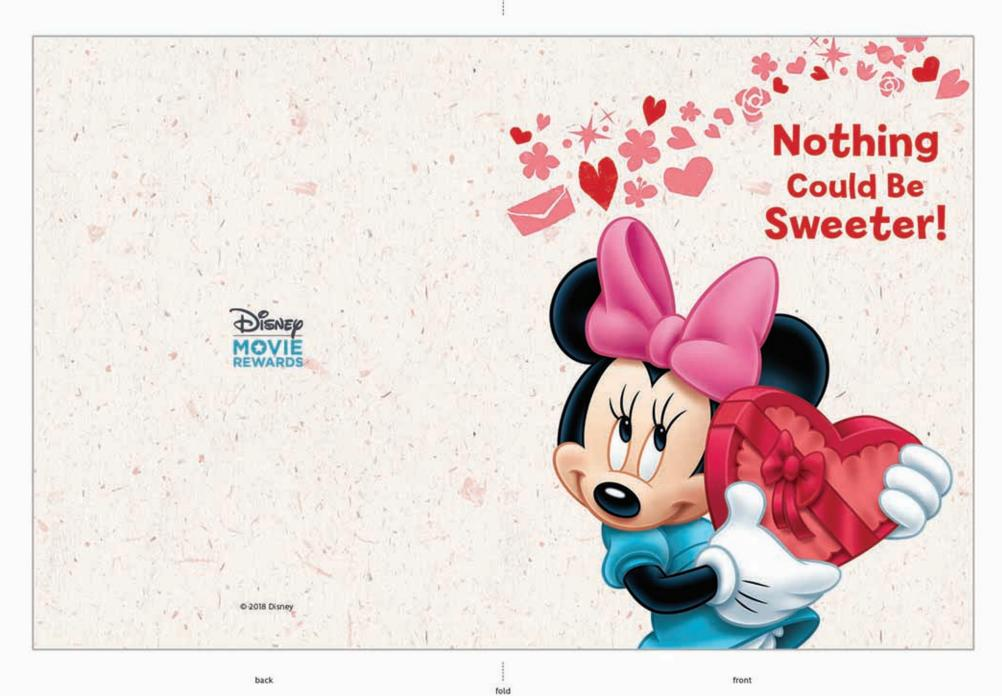
Print the envelope on regular weight paper. Trim along solid gray lines. Kids, have a grown up help you with the scissors.

Fold flaps in along the dashed gray lines and secure with tape.

Envelope is not intended for postal mail. Hand delivery recommended.







Instructions:

Print the envelope on regular weight paper. Trim along solid gray lines. Kids, have a grown up help you with the scissors.

Fold flaps in along the dashed gray lines and secure with tape.

Envelope is not intended for postal mail. Hand delivery recommended.

