
# Name of 2D shapes


Grade 1 Geometry Worksheet

#### Write the names of the shapes.



# Name of 2D shapes

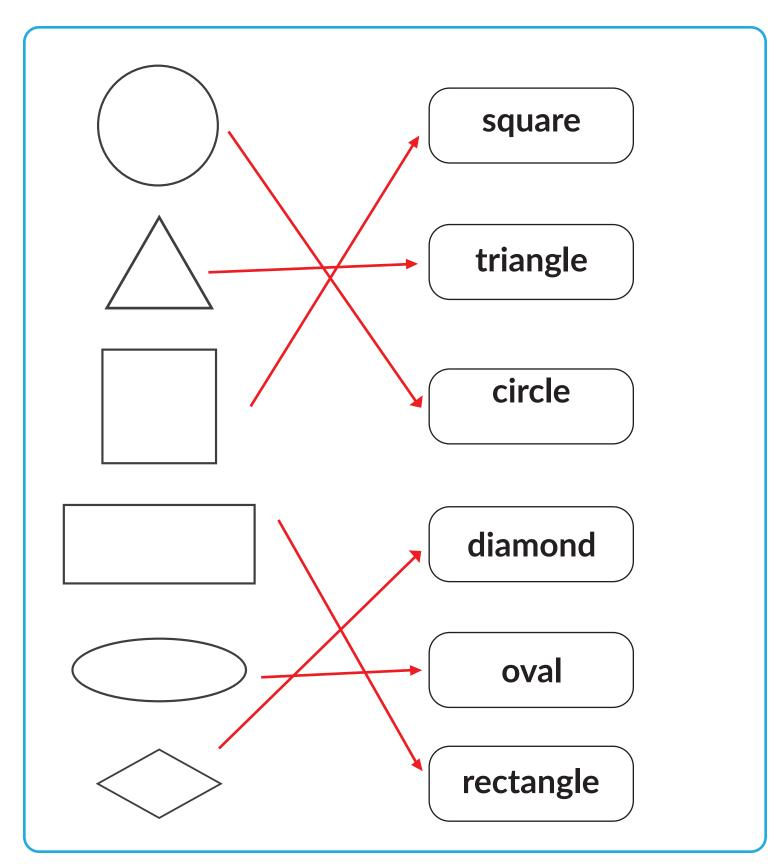
Answers



### Matching shapes to names (2- Dimensional)

#### Grade 1 Geometry Worksheet

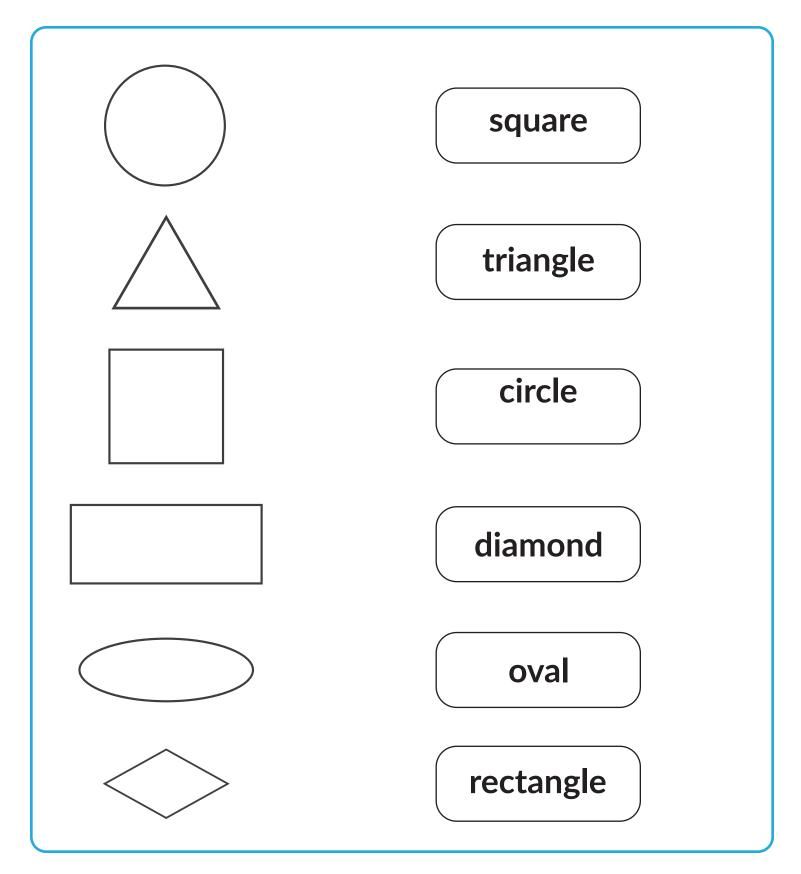
Draw a line between a shape and its name.



### Matching shapes to names (2- Dimensional)

#### Grade 1 Geometry Worksheet


Draw a line between a shape and its name.



# **Recognizing 2-D Shapes**

Grade 1 Geometry Worksheet

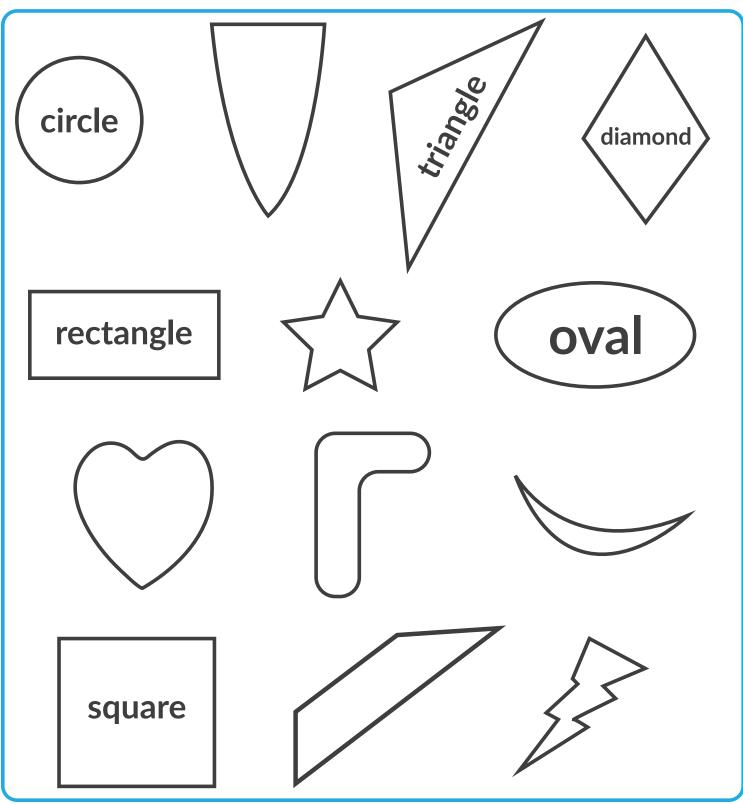
Find the square, rectangle, triangle, circle, oval and diamond, and write the name of top of the shape. Ignore the other shapes!



# **Recognizing 2-D Shapes**

Grade 1 Geometry Worksheet

Find the square, rectangle, triangle, circle, oval and diamond, and write the name of top of the shape. Ignore the other shapes!



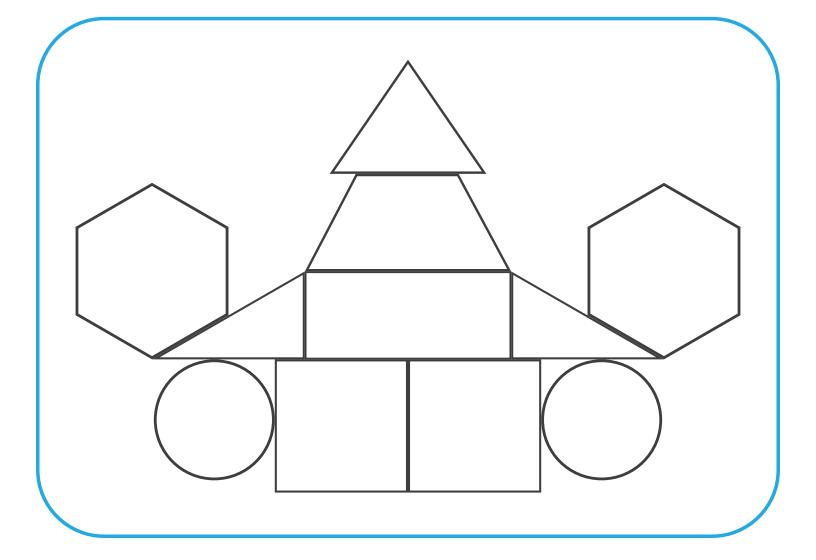
## Identifying and describing shapes

Grade 1 Geometry Worksheet

Color all the:

- circles red,
- squares blue,
- rectangles green,
- triangles orange,

- hexagons brown, and
- trapezoids pink.



## Identifying and describing shapes

Grade 1 Geometry Worksheet

Color all the:

- circles red,
- squares blue,
- rectangles green,
- I triangles orange,

- hexagons brown, and
- trapezoids pink.

