




You might also like...

































INTERACTIVE VOCABULARY BOOKS INSTRUCTIONS



- Included in this packet: Interactive Vocabulary Books to target cleaning. Books include: Cleaning Supplies and Helping at Home. Each book also includes a homework sheet.
- One page will be your base. The page that is the base of your book has the picture symbols on the right side. Leave that page (page 13/14) whole. Cut the other pages in half (pages 1-12.) Hole punch and add on top of the left side of your base. I use book rings to connect them. Take the extra 12 icon cards and use them as your interactive pieces. Laminate everything. Add Velcro to all parts of the book that are in a small square. Add the interactive pieces on top of their match on page 14.
- As you read each page of the book, ask your student to find the correct interactive piece (on the right side) and attach it to the page on the left.
- On each homework page, I write in a short description on the "Today We:" portion. This allows me to customize each note. You might write, "labeled household items" or "using verb+ing sentences to describe actions."









I can make my bed.





I can water the flowers.





I can feed the baby.







I can dust the table.



I can shovel the snow.

5









I can wash the dog.







I can load the washing machine.





















































HELPING AT HOME


























TODAY WE:




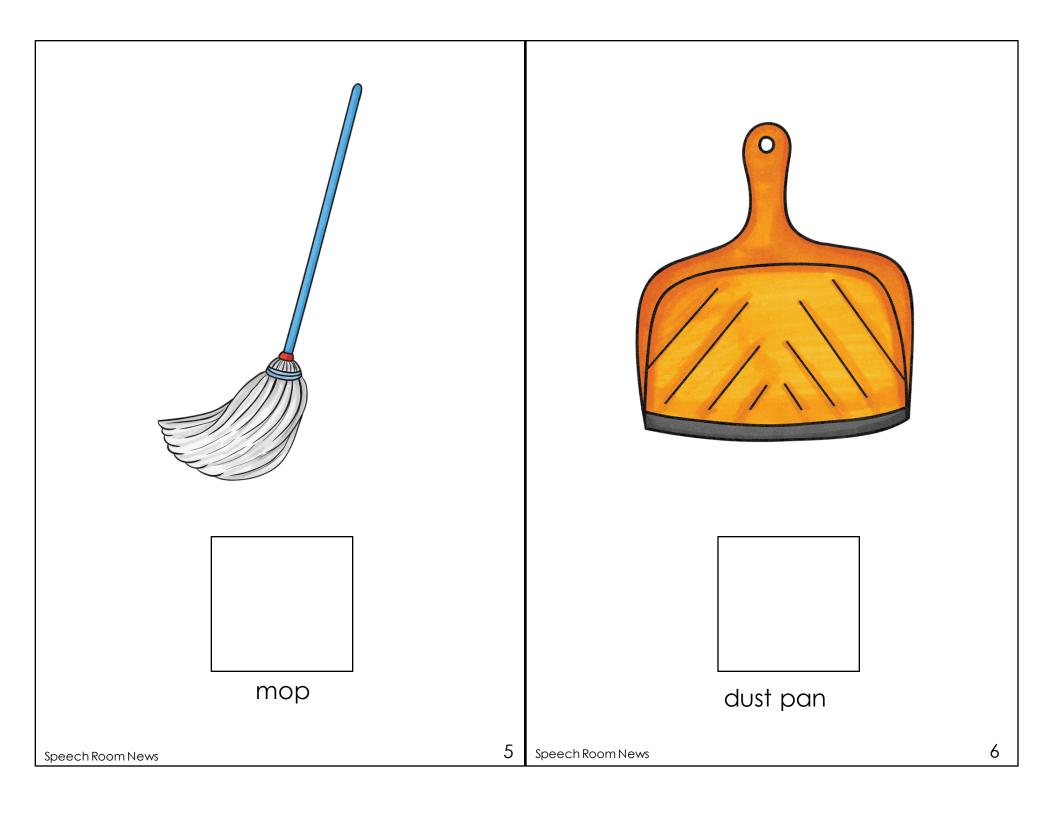
Speech Room News

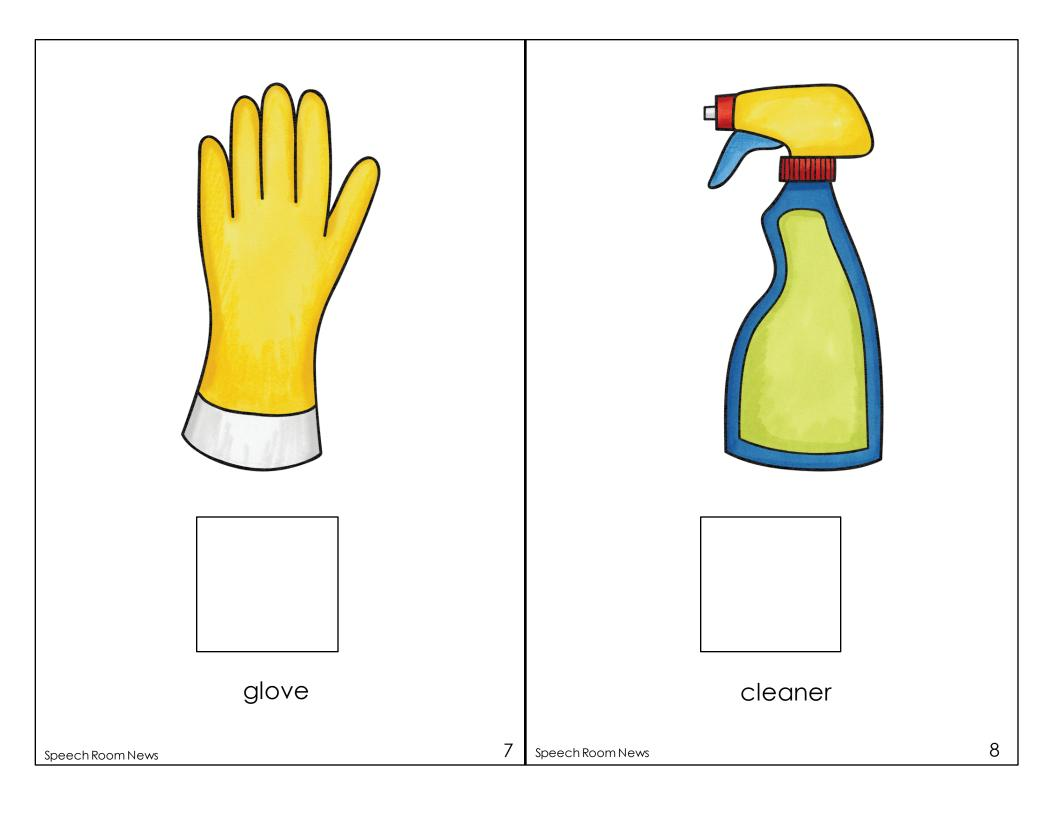





trashcan

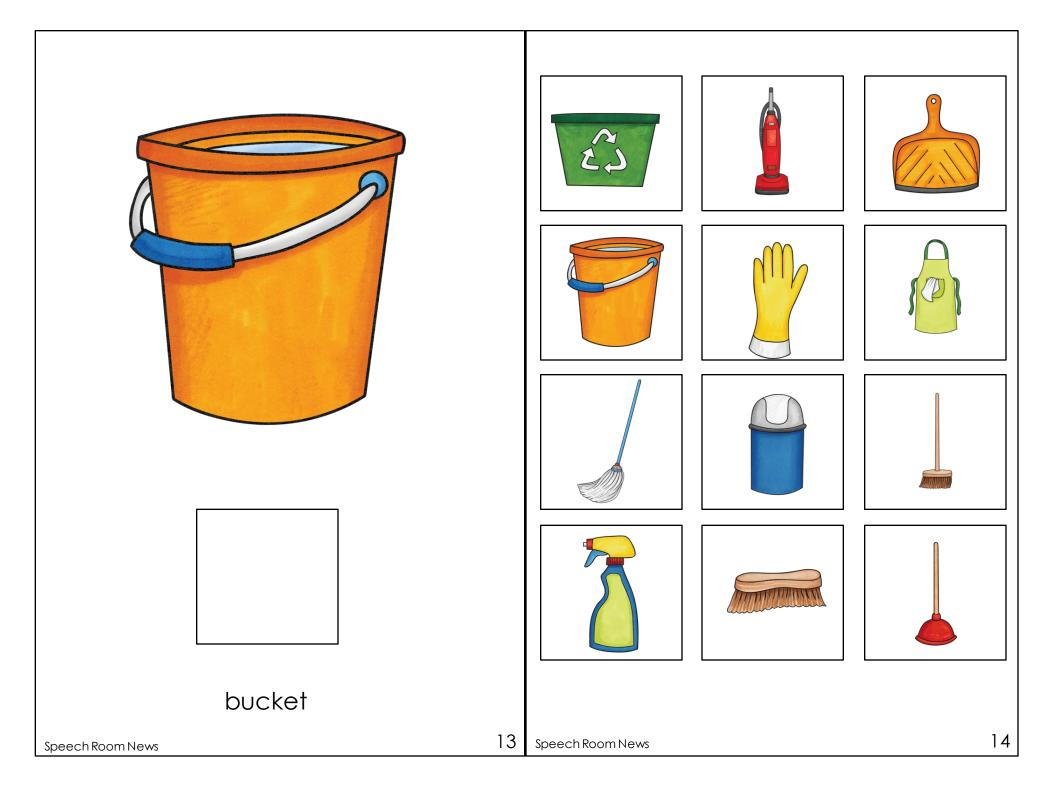















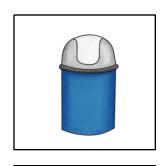
CLEANING SUPPLIES



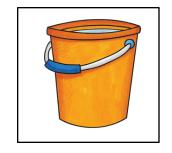
























TODAY WE:

Thank you for your purchase! 💓 Jenna



TERMS OF USE:: Copyright @ 2016, Jenna Rayburn, MA, CCC-SLP, Speech Room News, LLC

www.TheSpeechRoomNews.com

- -Please take this copyright VERY seriously. These are my copyrighted materials. The ideas within this packet belong to Speech Room News, LLC, All rights reserved by author.
- -Permission to copy for single classroom use only. Electronic distribution limited to single classroom use only. To use in multiple classrooms, please purchase an additional user license. This means one SLP or one teacher may use this set as many times as needed but may not email or make copies for a different SLP or teacher.
- -Please refer SLPs, Teachers or Parents to the SRN website to purchase their own copy!

DO NOT FMAIL THIS DOCUMENT TO ANYONE.... EVER.

- -Each page of this document is copyrighted. You may not claim any part of the document as your own.
- -You may not post any part of this document online or on a shared server.
- -If you want to share this resource on a blog, Pinterest, or other social media site please use the cover image and link directly to the product in my store.
- -If you have any questions about my Terms of Use, please email me: speechroomnews@gmail.com.





Don't forget to leave feedback on TpT! Leaving feedback will earn credits to use for future purchases. Scan the OR code above to leave feedback!

Graphics From:

































