Fall into Fall into Ctions








Table of Contents

Fall into Fractions

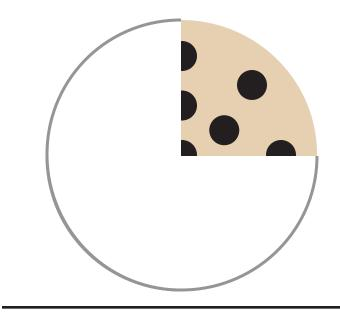
Cookie Fractions #1 Cookie Fractions #2 Cookie Fractions #3 Cookie Fractions #4 Cookie Fractions #5 Mission: Fractions #1 Mission: Fractions #2 Mission: Fractions #3 Mission: Fractions #4 Mission: Fractions #5 High Flying Fractions #1 High Flying Fractions #2 High Flying Fractions #3 High Flying Fractions #4 High Flying Fractions #5 Robot Fractions #1 Robot Fractions #2 Robot Fractions #3 Robot Fractions #4 Robot Fractions #5 Feed Cody! Feed Daisy! Feed Fido! Feed Jack! Feed Lucy! Mail Call! #1 Mail Call! #2 Mail Call! #3 Mail Call! #4 Mail Call! #5


Certificate of Completion


Want more workbooks? Join Education.com Plus to save time and money. http://www.education.com/education-plus/

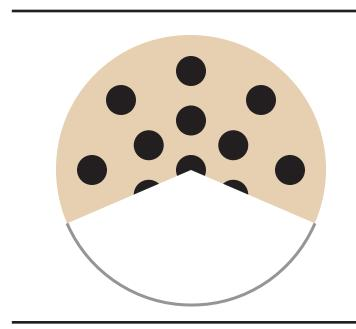
Each cookie shows a fraction: 1/2, 1/3, 2/3 or 1/4. Write the correct fraction below each piece of cookie.







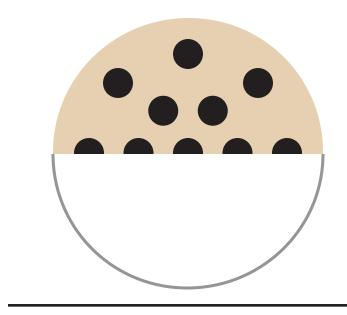






Created by: education.com www.education.com/worksheets


Each cookie shows a fraction: 1/2, 1/3, 1/4 or 3/4. Write the correct fraction below each piece of cookie.

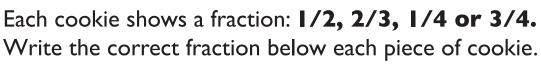


























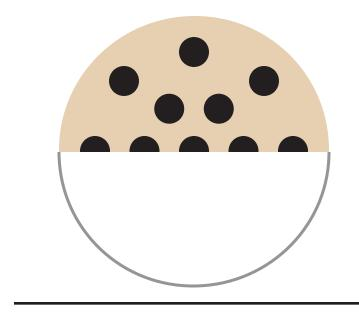



Each cookie shows a fraction: **I/2, I/3 or 3/4.**Write the correct fraction below each piece of cookie.














Created by: education.com www.education.com/worksheets

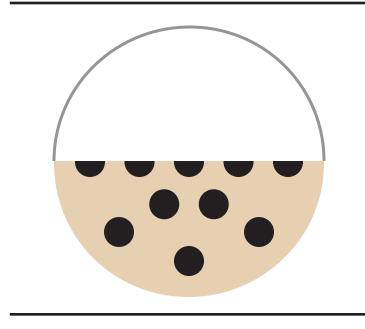
Each cookie shows a fraction: 1/2, 1/3, 2/3 or 3/4. Write the correct fraction below each piece of cookie.

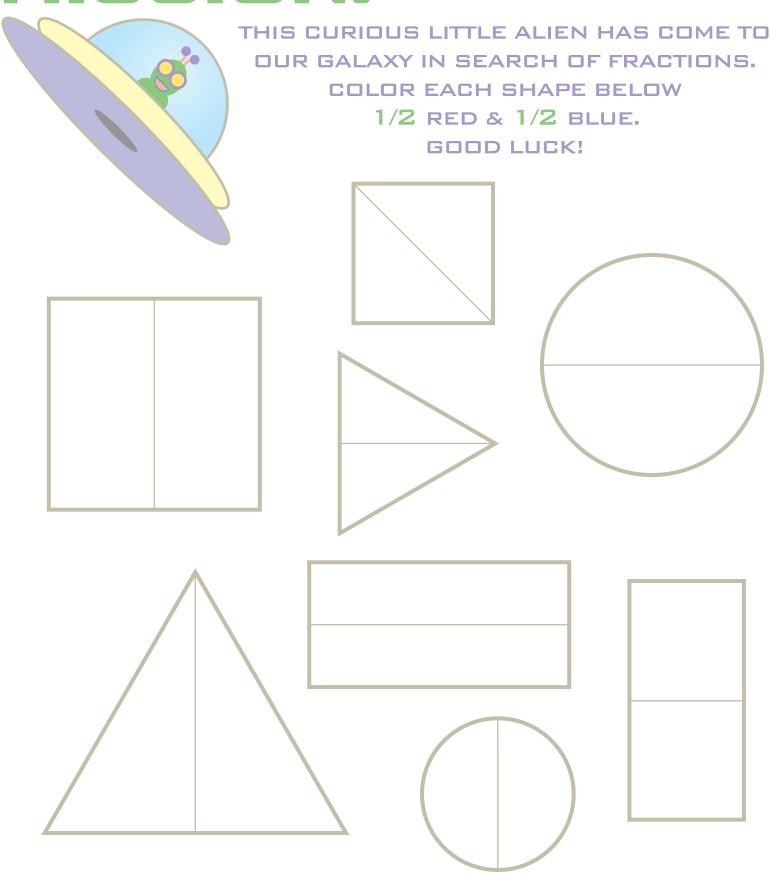





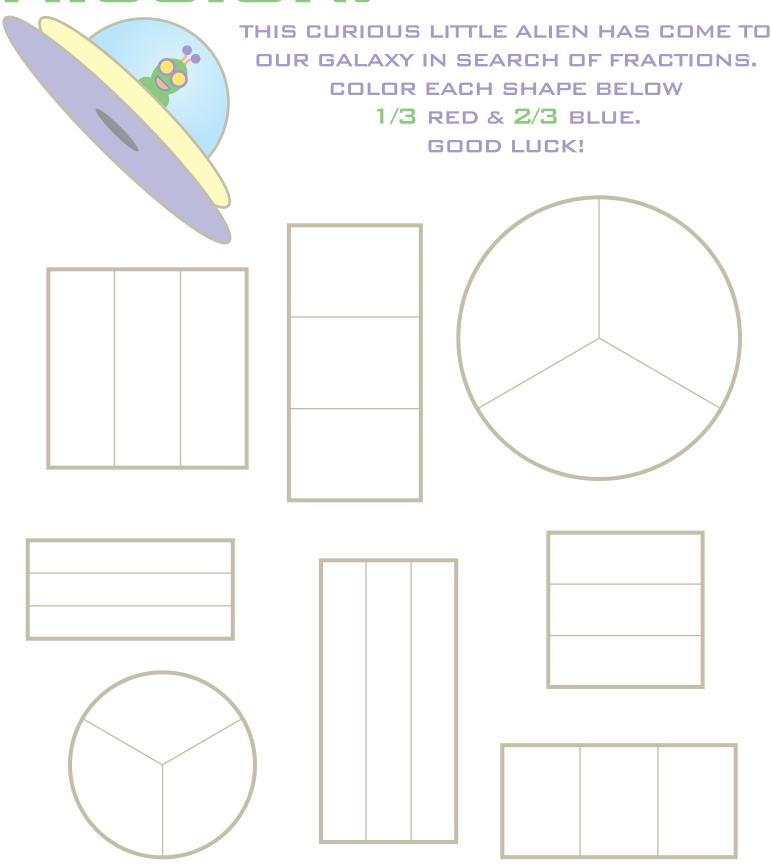










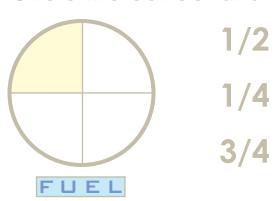




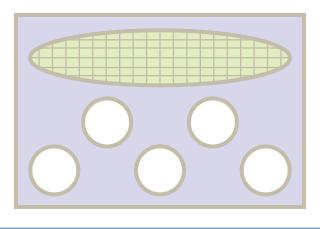








Let's set the instruments for the flight. Color in 1/5 of the buttons on the control panel.

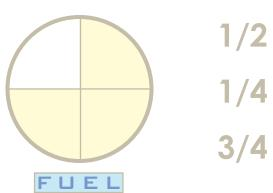


It's a tough day for flying! Cross out 1/3 of the storm clouds to make it back home safely.

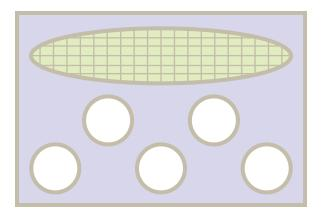


Now bring the plane in for a landing.
Circle the runway below that is half full.





Let's set the instruments for the flight. Color in 2/5 of the buttons on the control panel.



It's a tough day for flying! Cross out 2/3 of the storm clouds to make it back home safely.



Now bring the plane in for a landing.
Circle the runway below that is 1/3 full.

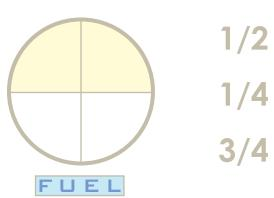













Let's set the instruments for the flight. Color in 3/5 of the buttons on the control panel.

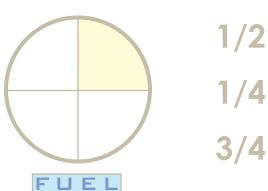


It's a tough day for flying! Cross out 5/6 of the storm clouds to make it back home safely.

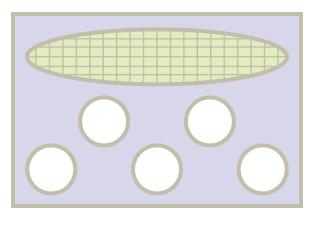


Now bring the plane in for a landing.
Circle the runway below that is 2/3 full.





Let's set the instruments for the flight. Color in 4/5 of the buttons on the control panel.

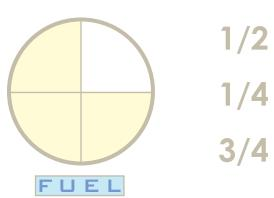


It's a tough day for flying! Cross out 1/6 of the storm clouds to make it back home safely.

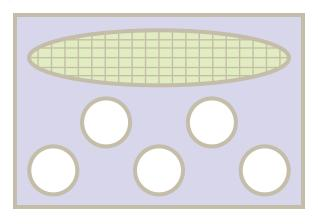


Now bring the plane in for a landing.
Circle the runway below that is 1/4 full.






Let's set the instruments for the flight. Color in 1/5 of the buttons on the control panel.



It's a tough day for flying! Cross out 5/6 of the storm clouds to make it back home safely.



Now bring the plane in for a landing.
Circle the runway below that is 3/4 full.




REX THE ROBOT is ready to blast off for home! Power up his equipment by coloring in the correct fractions using the key below.

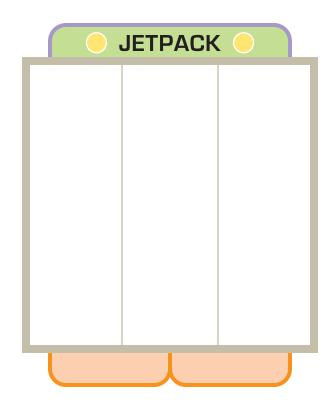


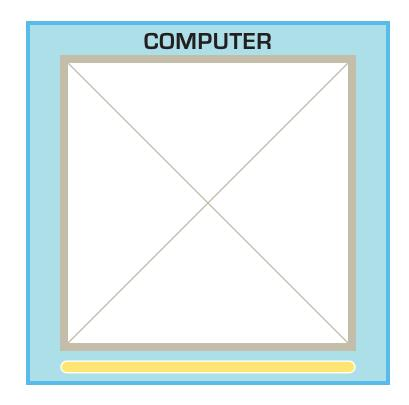
Color the BATTERY 1/2 Red & 1/2 Blue


Color the JETPACK 1/3 Yellow & 2/3 Green

Color the COMPUTER 1/4 Orange & 3/4 Purple










REX THE ROBOT is ready to blast off for home! Power up his equipment by coloring in the correct fractions using the key below.

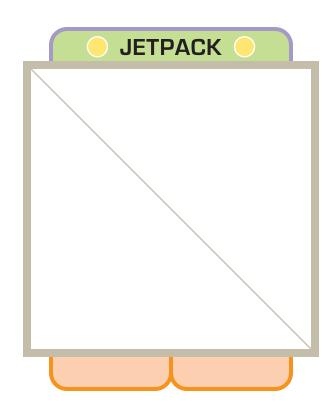



Color the BATTERY 1/4 Red & 3/4 Blue


Color the JETPACK 1/2 Yellow & 1/2 Green

Color the COMPUTER 1/3 Orange & 2/3 Purple










REX THE ROBOT is ready to blast off for home! Power up his equipment by coloring in the correct fractions using the key below.



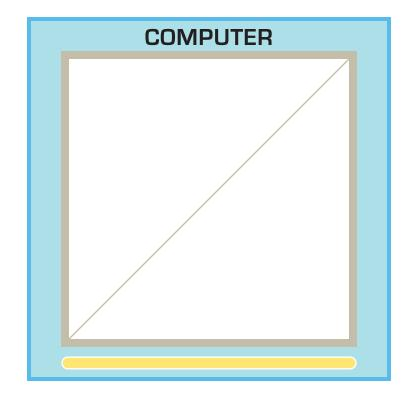
Color the BATTERY 1/3 Red & 2/3 Blue

Color the JETPACK 1/4 Yellow & 3/4 Green

Color the COMPUTER 1/2 Orange & 1/2 Purple









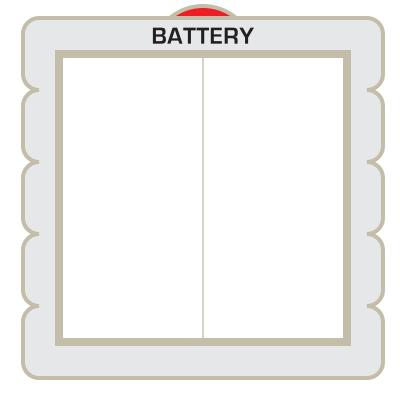
REX THE ROBOT is ready to blast off for home! Power up his equipment by coloring in the correct fractions using the key below.

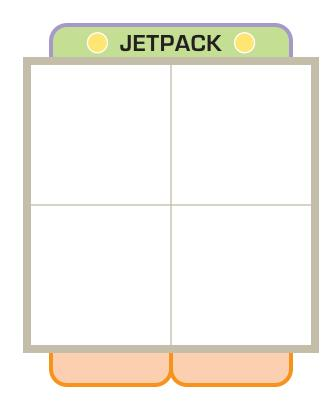



Color the BATTERY 1/2 Red & 1/2 Blue

Color the JETPACK 1/4 Yellow & 3/4 Green

Color the COMPUTER 2/5 Orange & 3/5 Purple









REX THE ROBOT is ready to blast off for home! Power up his equipment by coloring in the correct fractions using the key below.

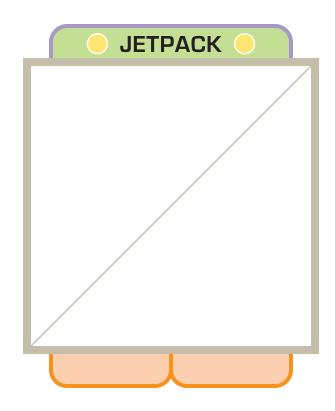


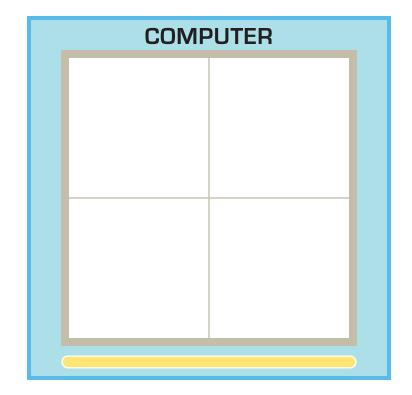
Color the BATTERY 2/5 Red & 3/5 Blue

Color the JETPACK 1/2 Yellow & 1/2 Green

Color the COMPUTER 1/4 Orange & 3/4 Purple



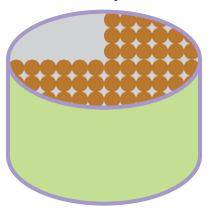


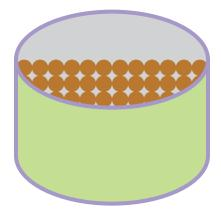


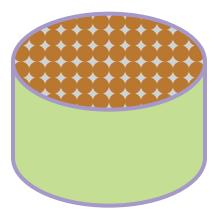
FEED CODY

Fill up Cody's tummy by circling just the right amount of treats below.


Feed Cody 3/4 of a bowl of food.










Pour Cody 1/4 of a glass of water.









Give Cody 1/2 of a box of dog biscuits.



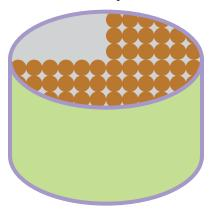


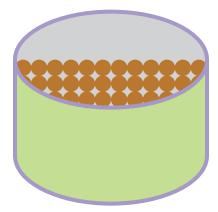


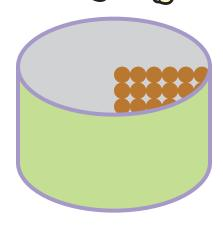
FEED DAISY

Fill up Daisy's tummy by circling just the right amount of treats below.


Feed Daisy 1/2 of a bowl of food.










Pour Daisy 1/4 of a glass of water.









Give Daisy 2/3 of a box of dog biscuits.



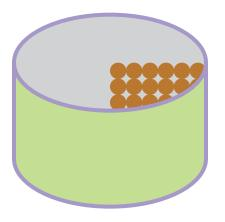


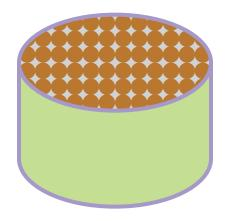


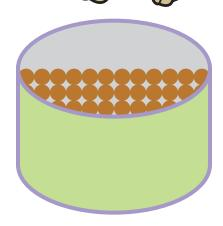
FEED FIDOS

Fill up Fido's tummy by circling just the right amount of treats below.


Feed Fido 1/2 of a bowl of food.









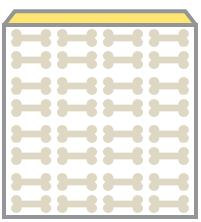
Pour Fido 2/3 of a glass of water.









Give Fido 3/4 of a box of dog biscuits.



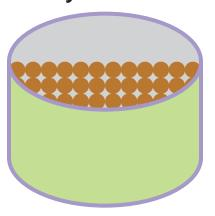


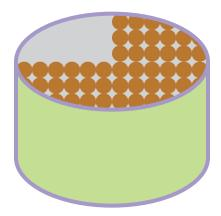


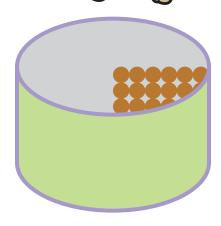
FEED JACKS

Fill up Jack's tummy by circling just the right amount of treats below.


Feed Jack 1/4 of a bowl of food.










Pour Jack 3/4 of a glass of water.









Give Jack 2/3 of a box of dog biscuits.



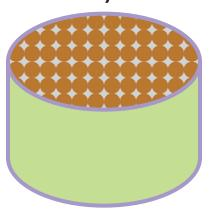


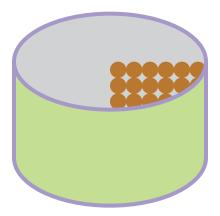


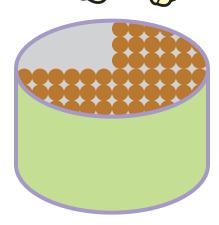
FEED LUCY!

Fill up Lucy's tummy by circling just the right amount of treats below.


Feed Lucy 1/4 of a bowl of food.










Pour Lucy 1/3 of a glass of water.

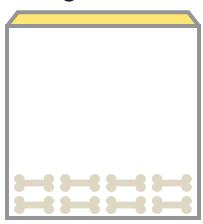







Give Lucy 2/3 of a box of dog biscuits.









How many letters are there below? _____ Half of the letters go to the Jones family. Color them RED. How many letters are left? _____ 2/5 of the remaining letters go the Smith family. Color them BLUE. How many letters are left? _____ 1/3 of the remaining letters go the Davis family. Color them GREEN.



How many letters are there below? _____ 1/5 of the letters go to the Jones family. Color them RED. How many letters are left? _____ Half of the remaining letters go the Smith family. Color them BLUE. How many letters are left? _____ 1/4 of the remaining letters go the Davis family. Color them GREEN.



How many letters are there below? _____ 2/5 of the letters go to the Jones family. Color them RED. How many letters are left? _____ Half of the remaining letters go the Smith family. Color them BLUE. How many letters are left? _____ 2/3 of the remaining letters go the Davis family. Color them GREEN.



How many letters are there below? _____ 1/3 of the letters go to the Jones family. Color them RED. How many letters are left? _____ 1/6 of the remaining letters go the Smith family. Color them BLUE. How many letters are left? _____ 2/5 of the remaining letters go the Davis family. Color them GREEN.



How many letters are there below?
2/3 of the letters go to the Jones family. Color them RED.
How many letters are left?
1/3 of the remaining letters go the Smith family. Color them BLUE .
How many letters are left?
Half of the remaining letters go the Davis family. Color them GREEN.
TONES OF SMITH OF DAVIS

